Accepted Manuscript

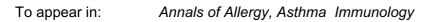
Patient-burden and quality of life in atopic dermatitis in US adults: A population-based cross-sectional study

J.I. Silverberg MD, PHD, MPH , J.M. Gelfand MD, MSCE , D.J. Margolis MD, PHD , M. Boguniewicz MD , L. Fonacier MD , M.H. Grayson MD , E.L. Simpson MD, MCR , P.Y. Ong MD , Z.C. Chiesa Fuxench MD

 PII:
 S1081-1206(18)30567-2

 DOI:
 10.1016/j.anai.2018.07.006


 Reference:
 ANAI 2618



Received date:12 June 2018Revised date:1 July 2018Accepted date:4 July 2018

Please cite this article as: J.I. Silverberg MD, PHD, MPH, J.M. Gelfand MD, MSCE, D.J. Margolis MD, PHD, M. Boguniewicz MD, L. Fonacier MD, M.H. Grayson MD, E.L. Simpson MD, MCR, P.Y. Ong MD, Z.C. Chiesa Fuxench MD, Patient-burden and quality of life in atopic dermatitis in US adults: A population-based cross-sectional study, *Annals of Allergy, Asthma Immunology* (2018), doi: 10.1016/j.anai.2018.07.006

This is a PDF file of an unedited manuscript that has been accepted for publication. As a service to our customers we are providing this early version of the manuscript. The manuscript will undergo copyediting, typesetting, and review of the resulting proof before it is published in its final form. Please note that during the production process errors may be discovered which could affect the content, and all legal disclaimers that apply to the journal pertain.



Title: Patient-burden and quality of life in atopic dermatitis in US adults: A populationbased cross-sectional study.

Running Header: Burden of adult AD.

Silverberg JI, MD, PHD, MPH¹, Gelfand JM, MD, MSCE², Margolis DJ, MD, PHD², Boguniewicz M, MD³, Fonacier L, MD⁴, Grayson MH, MD⁵, Simpson EL, MD, MCR⁶, Ong PY, MD⁷, Chiesa Fuxench ZC, MD²

- 1. Northwestern University Feinberg School of Medicine, Chicago, IL
- 2. University of Pennsylvania Perelman School of Medicine, Philadelphia, PA
- 3. National Jewish Health and University of Colorado School of Medicine, Denver, CO
- 4. NYU Winthrop Hospital, Mineola, NY
- 5. Nationwide Children's Hospital–The Ohio State University College of Medicine, Columbus, OH
- 6. Oregon Health & Science University, Portland, OR
- 7. Children's Hospital Los Angeles, University of Southern California, Keck School of Medicine, Los Angeles, CA

Corresponding author:

Jonathan I. Silverberg, MD, PhD, MPH Northwestern University Feinberg School of Medicine Department of Dermatology Suite 1600 676 N. St Clair St. Chicago, IL 60611 Telephone: (312) 503-4958 Fax: (312) 695-0664 JonathanISilverberg@Gmail.com

Acknowledgements:

JI Silverberg had full access to all the data in the study and takes responsibility for the integrity of the data and accuracy of the data analysis. Study concept and design: JI Silverberg Acquisition of Data: Silverberg JI, Gelfand JM, Margolis D, Fonacier L, Boguniewicz M, Schwartz LB, Grayson MH, Ong P, Chiesa Fuxench Z Analysis and interpretation of data: Silverberg JI, Gelfand JM, Margolis D, Fonacier L, Boguniewicz M, Schwartz LB, Grayson MH, Ong P, Chiesa Fuxench Z Drafting of the manuscript: JI Silverberg Critical revision of the manuscript for important intellectual content: Silverberg JI, Gelfand JM, Margolis D, Fonacier L, Boguniewicz M, Schwartz LB, Grayson MH, Ong P, Chiesa Fuxench Z Statistical analysis: JI Silverberg Administrative technical or material support: None Study supervision: Allergy and Asthma Foundation of America Financial disclosures:

Dr. Silverberg served as a consultant and/or advisory board member for Abbvie, Asana, Eli Lilly, Galderma, GlaxoSmithKline, Glenmark, Kiniksa, Leo, Menlo, Pfizer, Regeneron-Sanofi, Realm, Roivant receiving honoraria; speaker for Regeneron-Sanofi; and received research grants from GlaxoSmithKline and Regeneron-Sanofi. Dr. Silverberg is supported by the Dermatology Foundation.

Dr. Gelfand served as a consultant for BMS, Boehringer Ingelheim, GSK, Janssen Biologics, Menlo Therapeutics, Novartis Corp, Regeneron, Dr Reddy's labs, UCB (DSMB), Sanofr and Pfizer Inc., receiving honoraria; and receives research grants (to the Trustees of the University of Pennsylvania) from Abbvie, Janssen, Novartis Corp, Sanofi, Celgene, Ortho Dermatologics, and Pfizer Inc.; and received payment for continuing medical education work related to psoriasis that was supported indirectly by Lilly and Ortho Dermatologics. Dr. Gelfand is a co-patent holder of resiquimod for treatment of cutaneous T cell lymphoma. Dr Gelfand is a Deputy Editor for the Journal of Investigative Dermatology receiving honoraria from the Society for Investigative Dermatology.

Dr. Chiesa Fuxench has served as a consultant for the National Eczema Association and the Asthma and Allergy Foundation, receiving honoraria, and receives or has received research grants (to the Trustees of the University of Pennsylvania) from Regeneron, Sanofi, Tioga and Vanda pharmaceuticals and Realm Therapeutics for work in atopic dermatitis; and has received payment for continuing medical education work related to atopic dermatitis that was supported indirectly by Regeneron and/or Sanofi.

Dr. Margolis is the chair of the data monitoring committee for all Sunovion clinical trials of Dupilamab, and has received independent research funding to his institution from the National Institute of Health and Valeant

Dr. Boguniewicz has received research funding from Anacor and Regeneron and consulted for Regeneron, Sanofi-Genzyme and Pfizer.

Dr Fonacier has served as consultant for Regeneron, receiving honoraria; speaker for Regeneron; received research and educational grants from Genentech, Baxter, and Pfizer

Dr Grayson is a board member of AAFA and chair for the AAFA Medical Scientific Council Dr Simpson has served as a consultant and/or advisory board member for Regeneron-Sanofi. Dr. Ong is a co-investigator of Atopic Dermatitis Research Network and has consulted for Pfizer and Theravance.

Funding Support: Atopic Dermatitis in America Study is an independent research project of the Asthma and Allergy Foundation of America in partnership with the National Eczema Association (NEA) and sponsored by Sanofi Genzyme and Regeneron.

Funding/Sponsor was involved? No

Design and conduct of the study: Yes__ No_X_

Collection, management, analysis and interpretation of data: Yes_ No_X_

Preparation, review, or approval of the manuscript: Yes__No_X_

Decision to submit the manuscript for publication: Yes_ No_X_

Abstract

Background: The patient-burden and quality of life (QOL) impact of atopic dermatitis (AD) in the United States population is not wellestablished.

Objective: To elucidate the patient-burden of AD in the US population.

Methods: A cross-sectional, population-based study of 602 adults was performed. AD was determined using modified UK Diagnostic Criteria for AD. AD severity was assessed using self-reported global AD severity, Patient-Oriented Eczema Measure (POEM), Patient-Oriented Scoring AD (POSCORAD), PO-SCORAD-itch and sleep. QOL was assessed using short-form (SF-)12 mental and physical health scores and Dermatology Life Quality Index (DLQI).

Results: Adults with AD reported higher proportions of having only fair/poor overall health (25.8% vs. 15.8%), being somewhat/very dissatisfied with life (16.7% vs. 11.4%), lower weighted mean [SD] SF-12 mental (45.9 [9.9] vs. 50.9 [9.2]) and physical health subscores (53.0 [2.5] vs. 53.5 [2.3]) and higher DLQI (4.9 [6.5] vs. 1.1 [2.8]). In multivariable regression models adjusting for socio-demographics and multiple comorbid health disorders, there were significant stepwise decreases by AD severity (self-reported, POEM, PO-SCORAD) of overall health, life satisfaction, SF-12 mental health and increases of DLQI scores. SF-12 physical health scores were only associated with moderate AD. Concurrently severe PO-SCORAD, POEM and/or PO-SCORAD-itch was associated with very low mean SF-12 mental health (34.7) and high DLQI scores (24.7). AD commonly limited lifestyle (51.3%), led to avoidance of social interaction (39.1%) and impacted activities (43.3%). The most burdensome AD symptoms were itch (54.4%), excessive dryness/scaling (19.6%) and red/inflamed skin (7.2%).

Conclusion: These data support the heavy burden that AD places on patients, particularly moderate and severe AD.

Keywords: Atopic dermatitis; eczema; epidemiology; quality of life; patient-burden; activities of daily living; relationship; social

Abbreviations used: AD=atopic dermatitis; BMI=body mass index; CI=confidence interval; OR=odds ratio; aOR=adjusted odds ratio; DLQI = Dermatology Life Quality Index; POEM = Patient-Oriented Eczema Measure; PO-SCORAD = Patient-Oriented Scoring Atopic Dermatitis; SF-12 = Short-Form 12 items

Introduction

Atopic Dermatitis (AD) is a chronic inflammatory disorder characterized by eczematous

skin lesions, itch, skin pain, sleep disturbances, and multiple atopic and non-atopic

comorbidities, all of which can lead to significant morbidity¹⁻⁴. While many studies showed

quality of life (QOL) impairment in clinical cohorts of AD, the patient-burden and QOL impact

of AD in the United States population is not well-established. Moreover, little is known about how the burden of AD compares with other chronic health disorders. We hypothesized that AD is associated with impaired QOL overall in the US population, and even greater QOL impairment than other common chronic diseases.

AD is a heterogeneous disorder with variable intensity and extent of lesions, frequency and intensity of symptoms. All of these may variably impact the burden of disease. Yet, the complex relationship between these different aspects of AD severity and QOL impact has not been examined in depth. We hypothesized that patients with severe skin lesions, high frequency of symptoms and severe pruritus have a greater QOL decrement compared to those with only one or none of these disease aspects being severe.

Moderate and severe AD patients have a greater likelihood of having comorbid asthma⁵, hay fever⁵, food allergies⁵, mental health disturbances⁶ and possibly cardio-metabolic comorbidities³. Each of these comorbidities may negatively impact QOL. We hypothesized that AD, in particular moderate and severe AD, is associated with poor QOL independent of these comorbidities. In the present study, data were analyzed from a US-population based survey to explore the complex relationship between different constructs of AD severity, comorbidities and overall QOL.

Methods

Data Source

Data were obtained from the Atopic Dermatitis in America survey whose population was sampled from the long-standing GfK Knowledge Panel. The GfK Knowledge panel is the largest and oldest probability-based web panel in the US and contains between 40,000 to 50,000 adult panel members at any given time. The GfK web panel was initially constructed from a national address-based sample of households in the US who are recruited to join in and receive small incentives for participating in web surveys on a regular basis. This approach uses a single sampling frame via the Delivery Sequence File of the US Postal Service to provide a statistically valid representation of the US population as well as many difficult-to-survey populations. The GfK web panel also provides internet access to households without existing internet access. This web-based panel has been previously used in other large, epidemiological studies and has been shown to be representative of the US population⁷⁻⁹. The survey questionnaire and protocol were approved by the ICF Institutional Review Board.

Study design

This was a cross-sectional study involving a two-stage sampling process. Stage 1 was designed to determine the prevalence of AD in US adults. In this stage, an initial cross-sectional sample of 2,137 adults from the existing GfK Knowledge web panel was invited to participate in the survey. The focus of the survey was not disclosed in the invitation to members of the web panel to avoid biasing participation based on respondent interest or disinterest in the subject. A total of 1,278 adults completed the survey (response rate=59.80%). Although this sample provided a precise estimate of the prevalence of AD among the adult population, it did not yield

a large enough sample of AD patients to investigate differences between different levels of disease severity. In stage 2, an additional sample of 8,217 adults from the GfK knowledge panel completed screening to identify and interview an additional group of adults with AD. The final cohort consisted of 602 adults who met an adapted UK working party (UKWP) definition of AD (Figure 1). Using data from the US Census Bureau, sample weights were created that adjusted for age, gender, race, ethnicity, education level, census region, household income, home ownership status and metropolitan area using an iterative proportional fitting procedure. Sample weights were included in all analyses to allow for representative estimates of the US population.

Assessment of AD and comorbidities

An adaptation of the UKWP criteria was selected by the *AD in America* advisory committee as the screening tool for patient eligibility¹⁰. This included all aspects of the UKWP criteria (having an itchy skin condition during the past 12 months and 3 or more of the following: [1] history of skin crease involvement; [2] a personal history of asthma or hay fever; [3] a history of general dry skin during the past year; [4] visible flexural eczema and/or [5] onset under the age of two), except assessment of visible flexural eczema by a clinician was not performed. The following comorbidities were self-reported: ever history of either asthma or hay fever, 1-year history of food allergy, anxiety or depression, high blood pressure, diabetes, heart disease, autoimmune disease, other chronic diseases, and current obesity (body mass index \geq 30).

Self-assessments of AD severity and burden included the self-reported global AD severity question "Would you describe your atopic dermatitis or eczema as mild, moderate, or severe?" ¹¹, as well as patient-reported outcomes (PRO) related to AD, including Patient-Oriented Scoring AD (PO-SCORAD) index [range: 0-103] and numeric rating scale (NRS)-itch

and sleep subscores of PO-SCORAD [range: 0-10] ¹², Patient-Oriented Eczema Measure (POEM) [7 questions; range: 0-28] ¹³ and Dermatology Life Quality Index (DLQI) [10 questions; range: 0-30] ¹⁴, and Short-Form 12 (SF-12) [2 subscales, 12 items; range: 0-100] ^{15, 16} For all analyses of AD severity, scores were divided into four categories (none, clear/almost-clear/mild, moderate, severe/very severe) using the respective previously reported severity strata ^{13, 17}.

Statistical analyses

All data analyses and statistical processes were performed using SAS version 9.4 (SAS Institute) and included representative sample weights. Baseline respondent characteristics were determined. Chi-square was used to test the association between AD severity and the impact of AD on limiting lifestyle, social interaction and activity. Kruskal-Wallis was used to test the association between combined severe vs. mild-moderate POEM, PO-SCORAD and/or PO-SCORAD-itch. The most and second-most burdensome self-reported symptoms and signs of AD were examined. These are referred to as symptoms throughout the manuscript owing to their self-report.

To determine the relationship of AD with overall health rating and life satisfaction, logistic regression models were constructed with health rating and life satisfaction (excellent/very good/good/fair/poor) as the independent variables and AD (yes/no) as the dependent variable. To determine the relationship of AD severity, ordinal logistic regression models were constructed with self-reported global AD severity as the dependent variable, and health rating and life satisfaction as the independent variables. Linear regression models were also constructed with POEM or PO-SCORAD (continuous) as the dependent variable, and health rating and life satisfaction as the independent variables. To determine the relationship of AD and AD severity with SF-12 mental and physical subscores and DLQI scores, linear regression models were constructed with SF-12 mental and physical subscores and DLQI scores as the dependent variable (continuous) and AD (yes/no) or AD severity (mild/moderate/severe). Crude odds ratio (OR) and beta coefficients and 95% confidence intervals (CI) were estimated.

Multivariable model-1 included age (continuous), sex (male/female), race/ethnicity (white/black/Hispanic/multiracial or other), level of education (less than high school/high school or equivalent/more than high school), household size (continuous), and poverty income ratio (PIR; $\leq 1/1-1.9/2-3.9/\geq 4$). Model-2 included age (continuous), sex (male/female), race/ethnicity (white/black/Hispanic/multiracial or other), level of education (less than high school/high school or equivalent/more than high school), household size (continuous), and poverty income ratio ($\leq 1/1-1.9/2-3.9/\geq 4$), as well as history of asthma, hay fever, food allergy, high blood pressure, diabetes, heart disease, depression/anxiety and other chronic conditions (yes/no) and body mass index (continuous). Adjusted OR and 95% CI were estimated.

The multiple dependent tests performed in this study increase the risk of falsely rejecting the null hypothesis. Therefore, P-values were corrected for the false discovery rate ¹⁸; corrected P-values are presented. A 2-sided corrected P-value <0.05 was taken to indicate statistical significance for all estimates.

Results

Respondent characteristics

Overall, the prevalence (95% CI) of AD was 7.3% (5.9-8.8%). Six hundred and two subjects met AD criteria and were included in the final cohort. Subjects were 53.6% female and 71.9% Caucasian/white, with a mean \pm std. dev. age of 52.0 \pm 16.3 years. Of those reporting global AD severity, 289 (wtd prev: 53.1%) reported having mild, 172 (38.8%) moderate and 34 (8.1%) severe AD. The mean \pm std. dev. PO-SCORAD was 27.5 \pm 18.0, POEM was 7.5 \pm 6.8, and DLQI was 4.9 \pm 6.6.

Health rating and satisfaction with life

A higher proportion of adults with AD reported having only fair or poor overall health (25.8% vs. 15.8%) and being somewhat or very dissatisfied with life (16.7% vs. 11.4%) compared to those without AD (Table 1). In bivariable and multivariable logistic regression models, AD was associated with significantly poorer health rating and satisfaction with life.

More severe AD was associated with even stronger effects on health rating and life satisfaction. In particular, 35.0% and 31.6% of patients with self-reported severe AD reported only fair or poor health, and being somewhat or very dissatisfied with life (eTable 2). In multivariable ordinal logistic regression models adjusting for socio-demographics, self-reported global AD severity (adjusted OR [95% CI]: 3.89 [1.51–10.03]), POEM (multivariable linear regression; adjusted beta [95% CI]: 7.22 [4.06–10.37]) and PO-SCORAD (14.86 [6.79–22.93]) were all significantly associated with poor health in multivariable models controlling for sociodemographics. In addition, global AD severity, POEM and PO-SCORAD were all associated

Page 10 of 25

with being neither satisfied or dissatisfied, somewhat or very dissatisfied with life in multivariable models.

SF-12 mental and physical health and DLQI

The weighted mean (SD) SF-12 mental and physical health subscores for adults with AD were 45.9 (9.9) and 53.0 (2.5), respectively. These scores were compared with 9 different disorders, and healthy persons without any of these disorders (Table 2). AD ranked 7th and 8th, respectively. SF-12 mental health subscores for moderate AD were lower than virtually all other disorders, and for severe AD, dramatically lower than all disorders (Tables 2 and 3). Interestingly, there was little difference between physical health subscores across disorders (Table 2).

In bivariable linear regression and multivariable models controlling for sociodemographics, AD was associated with significantly lower SF-12 mental and physical health subscores and significantly higher DLQI (all indicating worse quality of life) (Table 3). However, these associations only remained significant for DLQI in multivariable models that also controlled for comorbid health conditions. In particular, asthma and other chronic disorders were the confounding variables in the multivariable models of SF-12 mental and physical health subscores.

In contrast, there were significant and stepwise decreases of SF-12 mental health subscores, and increases of DLQI scores, in all models for moderate and severe AD as judged by global AD severity, POEM, PO-SCORAD, PO-SCORAD itch and sleep. Whereas, moderate global AD severity, POEM, PO-SCORAD, PO-SCORAD itch and severe PO-SCORAD sleep were associated with lower SF-12 physical health scores in fully adjusted multivariable models. Since AD severity can be defined by different constructs, weighted mean SF-12 mental and physical health subscores and DLQI scores were stratified by the lesional severity and extent (PO-SCORAD), frequency of symptoms (POEM) and intensity of itch (PO-SCORAD itch) (Figure 2). Severe compared to mild-moderate POEM and PO-SCORAD itch alone as judged by existing interpretability bands were associated with significantly lower SF-12 mental health and higher DLQI scores (P<0.0001). Concurrent severe PO-SCORAD, POEM and/or PO-SCORADitch were associated with even lower SF-12 mental health and higher DLQI scores compared with severe scores for only one of these assessments (P<0.0001). However, there were no significant differences of mean SF-12 physical health subscores even among persons with severe PO-SCORAD, POEM and PO-SCORAD-itch (P=0.39).

Impact of AD on lifestyle, social interaction and activity

Overall, substantial proportions of adults with AD reported that AD limits their lifestyle (51.3%), causes them to avoid social interaction because of their appearance (39.1%) and impacts their activities (43.3%) (Figure 3A-C). Even patients with mild AD reported that AD limited their lifestyle (34.5%), impacted activities (23.2%), or led to avoidance of social interactions (17.7%). These harmful effects of AD were even more burdensome in persons with self-reported global moderate and severe AD (P<0.0001 for all). In particular, almost 1 in 2 adults with severe AD reported quite a bit or a great deal of burden in these areas.

Most burdensome symptoms of AD

The most burdensome symptoms reported by adults with AD were itch (54.4%), followed by excessive dryness or scaling (19.6%) and red or inflamed skin (7.2%) (Figure 3D). These were also the second most burdensome symptoms. Notably, skin pain and sleep disturbance were

more commonly reported as second most burdensome symptoms (8.2 and 11.4%, respectively). However, adults with moderate and severe AD were less likely to report itch or excessive dryness and scaling as their most burdensome symptoms (Figure 3E). A higher proportion reported blisters or bumps, red or inflamed skin, sleep disturbance, pain, and open sores or oozing as their most burdensome symptoms.

A CERTER MANUSCR

Discussion

Using a US population-based sample, we found that adults with AD had lower overall health rating and life satisfaction, significantly lower SF-12 mental health subscores, and higher DLQI scores; all of these indicate significant QOL impairment. Virtually all of these outcomes were associated with AD severity, such that those with moderate and severe AD had significantly worse burden than those with mild AD. Adults with severe vs. mild-moderate POEM, PO-SCORAD and PO-SCORAD-itch scores had dramatically lower SF-12 mental health and higher DLQI scores. These associations remained significant even after extensively controlling for socio-demographics and multiple comorbid health conditions. It appears that AD per se can lead to mental health disturbance and impaired QOL. AD also limited lifestyle, led to avoidance of social interaction and impacted activity in a large subset of persons with AD, particularly those with severe AD. A previous study of 380 adults with moderate-to-severe AD enrolled in a clinical trial demonstrated substantially impaired DLQI and 5-dimension EuroQol scores². However, that study had limited generalizability given the potential selection biases of enrolling in a clinical trial for a systemic treatment from predominantly academic centers. The present study demonstrated major QOL impairments in AD among a cohort that is representative of the US population. Further, we found that even persons with mild AD had impaired QOL. Together, these results indicate that AD, especially moderate-to-severe disease, is associated with a profound patient-burden among US adults.

The SF-12 is a generic, multi-dimensional QOL assessment that is not specific to skin disease, and has been studied extensively in many medical disorders. The mean SF-12 mental health scores for AD, particularly moderate and severe AD, were lower than other chronic health conditions such as heart disease, diabetes and high blood pressure. These results suggest that AD

is as burdensome or even more burdensome than many other medical disorders. The high burden of AD should be an important consideration in disease awareness and prioritizing appropriate resource allocation.

Itch has been reported to be the most common symptom in AD^{2, 19, 20}. A previous study of 284 AD patients found that itch, difficulty sleeping and pain to be the most frequent symptoms in adults with AD¹⁹. A web survey of 304 persons with AD found that daily itch occurred in 91% of respondents²⁰. A study of 380 adults with moderate to severe AD found that 70.5% reported severe or unbearable itch in the past 2 weeks, 85.8% reported daily itch, and 62.8% reported itch lasting at least 12 hours per day². The present study found that itch was also the most burdensome symptoms in adult AD. Though, other symptoms such as sleep disturbance were also commonly reported. Similarly, a study of 265 adult AD patients found that numerical rating scale of itch, a measure of itch intensity, correlated better with overall AD severity than all other PRO examined¹¹. However, adults with moderate and severe AD, in particular, were more likely to report that other symptoms were most burdensome. Taken together, itch is both the most common and burdensome symptom across all severities of adult AD, though additional signs, symptoms and sequela of scratching become more prominent in severe AD.

The strengths of this study include being large-scaled and population-based with a diverse sample and sample weights that allow for generalization of results to the US population, use of multiple and well-validated assessments of AD severity, and controlling for multiple confounding variables in multivariable models. We used an adaptation of the extensively validated UKWP criteria¹⁰ to establish the diagnosis of AD. Thus, we believe that the case-definition of AD is valid. POEM, PO-SCORAD, self-reported global AD severity and DLQI have all been studied in AD patients and found to have overall good face validity, construct

validity, internal consistency, reliability and/or responsiveness; POEM is the preferred assessment of AD symptoms for clinical trials by the Harmonizing Outcome Measures in Eczema group^{11, 21-36}. However, this study has limitations. All exposures and outcomes in the study were assessed by self-report, not verified by physical exam and may be subject to misclassification. It is possible that AD treatments such as frequent use of systemic steroids, may play an important role in mediating the observed relationship between AD and SF-12 scores. However, the effects of past and present treatment were not examined. Future studies are warranted to examine the mediating effects of medication on QOL.

In conclusion, AD is associated with lower overall health rating and life satisfaction, impaired QOL related to mental health and skin-related QOL in the US population. AD was associated with worse QOL than a number of other common chronic illnesses, including heart disease, diabetes and high blood pressure. Moderate and severe AD were particularly associated with dramatically lower QOL than all other chronic disorders examined. These data support the heavy burden that moderate and severe AD place on patients. We recommend that clinicians incorporate QOL assessments in clinical practice to determine disease-burden, identify patients requiring step-up treatment of their skin disease and potentially screen for patients with mental health disturbances.

References

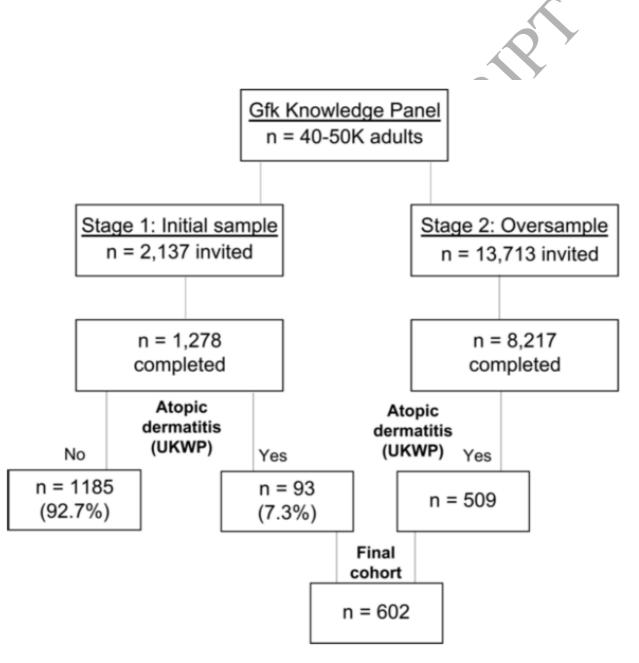
- 1. Vakharia PP, Chopra R, Sacotte R, et al. Burden of skin pain in atopic dermatitis. *Annals of allergy, asthma & immunology : official publication of the American College of Allergy, Asthma, & Immunology.* 2017;119:548-552 e543.
- 2. Simpson EL, Bieber T, Eckert L, et al. Patient burden of moderate to severe atopic dermatitis (AD): Insights from a phase 2b clinical trial of dupilumab in adults. *Journal of the American Academy of Dermatology*. 2016;74:491-498.

- **3.** Brunner PM, Silverberg JI, Guttman-Yassky E, et al. Increasing Comorbidities Suggest that Atopic Dermatitis Is a Systemic Disorder. *The Journal of investigative dermatology*. 2017;137:18-25.
- **4.** Silverberg J, Garg N, Silverberg NB. New developments in comorbidities of atopic dermatitis. *Cutis*. 2014;93:222-224.
- **5.** Silverberg JI, Simpson EL. Association between severe eczema in children and multiple comorbid conditions and increased healthcare utilization. *Pediatric allergy and immunology : official publication of the European Society of Pediatric Allergy and Immunology*. 2013;24:476-486.
- 6. Yu SH, Silverberg JI. Association between Atopic Dermatitis and Depression in US Adults. *The Journal of investigative dermatology*. 2015;135:3183-3186.
- 7. Rowen TS, Gaither TW, Awad MA, Osterberg EC, Shindel AW, Breyer BN. Pubic Hair Grooming Prevalence and Motivation Among Women in the United States. *JAMA dermatology*. 2016;152:1106-1113.
- **8.** Hays RD, Liu H, Kapteyn A. Use of Internet panels to conduct surveys. *Behavior research methods*. 2015;47:685-690.
- **9.** Heckman CJ, Darlow S, Manne SL, Kashy DA, Munshi T. Correspondence and correlates of couples' skin cancer screening. *JAMA dermatology*. 2013;149:825-830.
- **10.** Williams HC, Burney PG, Pembroke AC, Hay RJ. The U.K. Working Party's Diagnostic Criteria for Atopic Dermatitis. III. Independent hospital validation. *The British journal of dermatology*. 1994;131:406-416.
- **11.** Vakharia PP, Chopra R, Sacotte R, et al. Validation of patient-reported global severity of atopic dermatitis in adults. *Allergy*. 2018;73:451-458.
- **12.** Stalder JF, Barbarot S, Wollenberg A, et al. Patient-Oriented SCORAD (PO-SCORAD): a new self-assessment scale in atopic dermatitis validated in Europe. *Allergy*. 2011;66:1114-1121.
- **13.** Charman CR, Venn AJ, Ravenscroft JC, Williams HC. Translating Patient-Oriented Eczema Measure (POEM) scores into clinical practice by suggesting severity strata derived using anchor-based methods. *The British journal of dermatology*. 2013;169:1326-1332.
- 14. Basra MK, Fenech R, Gatt RM, Salek MS, Finlay AY. The Dermatology Life Quality Index 1994-2007: a comprehensive review of validation data and clinical results. *The British journal of dermatology*. 2008;159:997-1035.
- **15.** Jenkinson C, Layte R. Development and testing of the UK SF-12 (short form health survey). *Journal of health services research & policy*. 1997;2:14-18.
- **16.** Ware J, Jr., Kosinski M, Keller SD. A 12-Item Short-Form Health Survey: construction of scales and preliminary tests of reliability and validity. *Medical care*. 1996;34:220-233.
- **17.** Rogers A, DeLong LK, Chen SC. Clinical meaning in skin-specific quality of life instruments: a comparison of the Dermatology Life Quality Index and Skindex banding systems. *Dermatol Clin.* 2012;30:333-342, x.
- **18.** Benjamini J, Hochberg Y. Controlling the False Discovery Rate: A Practical and Powerful Approach to Multiple Testing. *J. Roy. Statist. Soc. Ser. B* 1995;57:289-300.
- **19.** Wittkowski A, Richards HL, Griffiths CE, Main CJ. Illness perception in individuals with atopic dermatitis. *Psychol Health Med.* 2007;12:433-444.

- **20.** Dawn A, Papoiu AD, Chan YH, Rapp SR, Rassette N, Yosipovitch G. Itch characteristics in atopic dermatitis: results of a web-based questionnaire. *The British journal of dermatology*. 2009;160:642-644.
- **21.** Badia X, Mascaro JM, Lozano R. Measuring health-related quality of life in patients with mild to moderate eczema and psoriasis: clinical validity, reliability and sensitivity to change of the DLQI. The Cavide Research Group. *The British journal of dermatology*. 1999;141:698-702.
- **22.** Coutanceau C, Stalder JF. Analysis of correlations between patient-oriented SCORAD (PO-SCORAD) and other assessment scores of atopic dermatitis severity and quality of life. *Dermatology*. 2014;229:248-255.
- **23.** Holm EA, Wulf HC, Stegmann H, Jemec GB. Life quality assessment among patients with atopic eczema. *The British journal of dermatology*. 2006;154:719-725.
- 24. Herd RM, Tidman MJ, Ruta DA, Hunter JA. Measurement of quality of life in atopic dermatitis: correlation and validation of two different methods. *The British journal of dermatology*. 1997;136:502-507.
- **25.** Finlay AY, Khan GK. Dermatology Life Quality Index (DLQI)--a simple practical measure for routine clinical use. *Clinical and experimental dermatology*. 1994;19:210-216.
- 26. Jobanputra R, Bachmann M. The effect of skin diseases on quality of life in patients from different social and ethnic groups in Cape Town, South Africa. *International journal of dermatology*. 2000;39:826-831.
- 27. Holm EA, Esmann S, Jemec GB. Does visible atopic dermatitis affect quality of life more in women than in men? *Gend Med.* 2004;1:125-130.
- **28.** Twiss J, Meads DM, Preston EP, Crawford SR, McKenna SP. Can we rely on the Dermatology Life Quality Index as a measure of the impact of psoriasis or atopic dermatitis? *The Journal of investigative dermatology*. 2012;132:76-84.
- **29.** Chalmers JR, Schmitt J, Apfelbacher C, et al. Report from the third international consensus meeting to harmonise core outcome measures for atopic eczema/dermatitis clinical trials (HOME). *The British journal of dermatology*. 2014;171:1318-1325.
- **30.** Chalmers JR, Simpson E, Apfelbacher CJ, et al. Report from the fourth international consensus meeting to harmonize core outcome measures for atopic eczema/dermatitis clinical trials (HOME initiative). *The British journal of dermatology*. 2016;175:69-79.
- **31.** Gerbens LA, Chalmers JR, Rogers NK, Nankervis H, Spuls PI. Reporting of symptoms in randomized controlled trials of atopic eczema treatments: a systematic review. *The British journal of dermatology*. 2016;175:678-686.
- **32.** Gerbens LA, Prinsen CA, Chalmers JR, et al. Evaluation of the measurement properties of symptom measurement instruments for atopic eczema: a systematic review. *Allergy*. 2017;72:146-163.
- **33.** Heinl D, Chalmers J, Nankervis H, Apfelbacher CJ. Eczema Trials: Quality of Life Instruments Used and Their Relation to Patient-reported Outcomes. A Systematic Review. *Acta dermato-venereologica*. 2016;96:596-601.
- **34.** Heinl D, Prinsen CA, Deckert S, et al. Measurement properties of adult quality-of-life measurement instruments for eczema: a systematic review. *Allergy*. 2016;71:358-370.
- **35.** Heinl D, Prinsen CA, Sach T, et al. Measurement properties of quality-of-life measurement instruments for infants, children and adolescents with eczema: a systematic review. *The British journal of dermatology*. 2016.

36. Schmitt J, Williams H. Harmonising Outcome Measures for Eczema (HOME). Report from the First International Consensus Meeting (HOME 1), 24 July 2010, Munich, Germany. *The British journal of dermatology*. 2010;163:1166-1168.

Figure 1. Flowchart of study design.



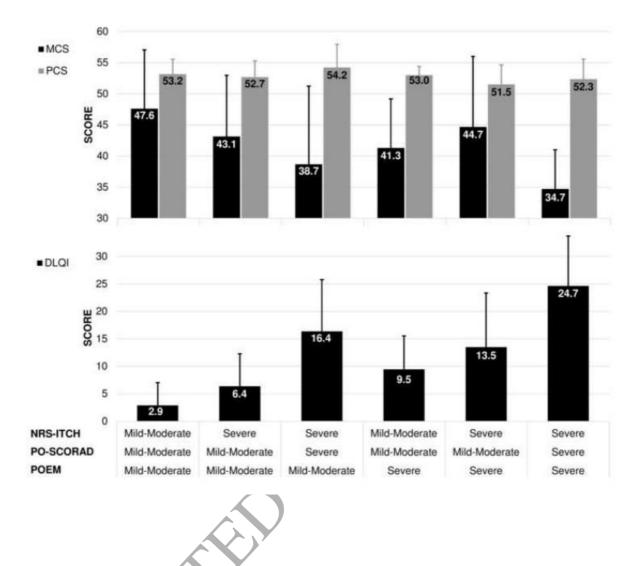


Figure 2. Combined effects of mild-to-moderate and severe AD (PO-SCORAD), frequency of symptoms (POEM) and severity of pruritus (PO-SCORAD itch) on weighted mean (std. dev.) (A) short-form 12 mental (MCS) and physical (PCS) component subscores and (B) dermatology life quality index (DLQI). All subsets of combined AD severity had significantly lower MCS and higher DLQI scores compared to patients with mild-moderate scores for all three assessments (P<0.0001). Patients with severe PO-SCORAD and severe PO-SCORAD itch had significantly lower MCS and higher DLQI than those with only severe PO-SCORAD itch (P<0.0001). Patients with severe scores for all three assessments had significantly lower MCS and higher DLQI than those with only severe PO-SCORAD itch (P<0.0001).

DLQI compared with all other subsets (P<0.0001). Finally, patients severe PO-SCORAD itch and POEM had significantly lower MCS and higher DLQI compared to those with severe PO-SCORAD itch alone (P<0.0001), but did not have significant differences of MCS or DLQI compared with severe POEM alone (P ≥ 0.15).

NÀ

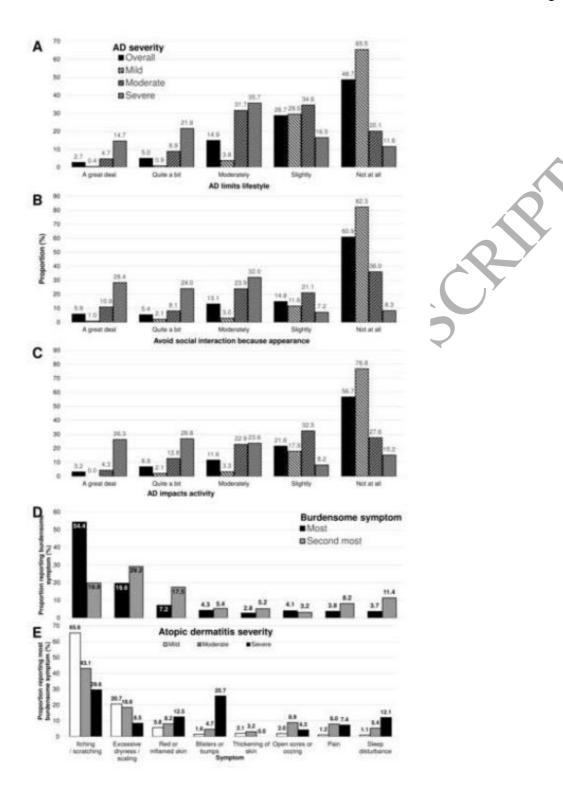


Figure 3. Impact and most burdensome symptoms of AD. The weighted proportion of adults who reported that (A) AD limited lifestyle, (B) AD led to avoidance of social interaction because of appearance and (C) AD impacted activity are presented for adults with AD overall and stratified by AD severity. The most burdensome and second most burdensome AD symptoms are presented for adults with (D) AD overall and (E) stratified by self-reported global AD severity.

Table 1. Association between atopic dermatitis and negative quality of life impact.										
Atopic dermatitis										
	No Yes									
Variable	F	Errog			Mode	-1	Mode	l-2		
variable	Freq. (Wtd Prev) [#]	Freq. (Wtd Prev) [#]	Crude OR (95% CI)	P-value	Adjusted OR (95% CI)	P- value*	Adjusted OR (95% CI)	P- value*		
Overall health rating										
Excellent	194 (9.4%)	30 (6.5%)	1.00 [ref]	-	1.00 [ref]	-	1.00 [ref]	_		
Very good	861 (38.3%)	171 (28.0%)	1.05 (0.72– 1.52)	0.8498	1.04 (0.72– 1.51)	0.8498	0.90 (0.60– 1.35)	0.6730		
Good	866 (36.8%)	245 (39.7%)	1.55 (1.08– 2.22)	0.0267	1.51 (1.05– 2.18)	0.0376	1.15 (0.77– 1.72)	0.5513		
Fair	308 (13.1%)	126 (20.7%)	2.28 (1.54– 3.27)	<0.0001	2.24 (1.50– 3.34)	<0.0001	1.42 (0.92– 2.21)	0.1555		
Poor	62 (2,5%)	30 (5.1%)	2.95 (1.71– 5.08)	<0.0001	2.86 (1.64– 4.99)	0.0005	2.19 (1.18– 4.08)	0.0206		
Satisfaction with life										
Very satisfied	833 (35.6%)	190 (30.7%)	1.00 [ref]	_	1.00 [ref]	_	1.00 [ref]	_		
Somewhat satisfied	926 (39.0%)	211 (35.8%)	1.07 (0.86– 1.32)	0.6259	1.06 (0.85– 1.31)	0.673	1.04 (0.82– 1.31)	0.7966		
Neither satisfied nor dissatisfied	273 (14.1%)	98 (16.8%)	1.51 (1.10– 2.07)	0.0257	1.31 (0.99– 1.72)	0.0788	1.24 (0.92– 1.68)	0.1983		
Somewhat dissatisfied	192 (8.4%)	73 (10.9%)	1.51 (1.10– 2.07)	0.0173	1.46 (1.06– 2.01)	0.0325	1.31 (0.93– 1.87)	0.1671		
Very dissatisfied	64 (3.0%)	29 (5.8%)	2.22 (1.45– 3.40)	0.0006	2.14 (1.38– 3.31)	0.0012	1.97 (1.22– 3.18)	0.0095		

* Corrected P-values are corrected for the false discovery rate. Bold-face P-values indicate statistical significance. # Proportion of respondents for overall health rating and satisfaction with life are presented for subjects with AD and without AD. Weighted prevalences are presented as column percentages including sample weights.

Binary logistic regression models were created with each comorbid health condition as the binary dependent variable. The independent variable was having atopic dermatitis as defined by the UK Working Party criteria. Crude adjusted odds ratios (OR) and 95% confidence intervals (CI) were estimated. Multivariable model-1 included age (continuous), sex (male/female), race/ethnicity (white/other), level of education (less than high school/high school or greater), household size and poverty income ratio (continuous). Multivariable model-2 included all covariates from model-1 and history of asthma, hay fever, food allergy, high blood pressure, diabetes, heart disease, depression/anxiety and other chronic conditions (yes/no) and body mass index (continuous).

health disorder.										
Disorder	MCS				PCS					
	N Obs	Wtd Mean	(SD)	Rank	Wtd Mean	(SD)	Rank			
Anxiety or depression	634	41.4	(9.4)	1	52.8	(2.6)	6			
Other serious chronic	425	41.9	(9.9)	2	51.7	(2.7)	1			
Autoimmune condition	238	43.0	(9.7)	3	52.4	(2.7)	3			
Food allergy	226	45.2	(10.0)	4	53.4	(2.5)	10			
Asthma	725	45.7	(9.8)	5	52.9	(2.5)	7			
Heart disease	201	45.5	(8.6)	6	52.5	(2.5)	4			
Atopic dermatitis	602	45.9	(9.9)	7	53.0	(2.5)	8			
Diabetes	337	46.1	(9.7)	8	52.3	(2.5)	2			
High blood pressure	865	47.6	(9.2)	9	52.7	(2.3)	5			
Hay fever	1502	48.4	(9.1)	10	53.2	(2.2)	9			
None of the above disorders	1255	52.7	(8.1)	11	53.9	(2.0)	11			

C S

 Table 2. Mean short-form 12 mental and physical health subscores and ranks for different health disorder.

Page 24 of 25

quality of	life.	1	v	1 2					
Short-form 12 Mental health subscore									
Variable	Wtd Mean	Crude beta	Model-1 Model-2						
variable	$(std. dev.)^{\#}$	(95% CI)	P-value*	Adjusted beta (95% CI)	P-value*	Adjusted beta (95% CI)	P-value*		
Atopic dermatitis									
No	50.9 (9.2)	0.00 [ref]	_	0.00 [ref]	_	0.00 [ref]	_		
Yes	45.9 (9.9)	-4.94 (-5.76, -4.11)	<0.0001	-4.58 (-5.37, -3.79)	<0.0001	-0.81 (-1.64, 0.01)	0.0736		
		pic dermatitis severity							
Mild	49.0 (8.8)	0.00 [ref]	_	0.00 [ref]	_	0.00 [ref]	_		
Moderate	43.0 (10.6)	-6.21 (-7.93, -4.49)	<0.0001	-4.88 (-6.58, -3.18)	<0.0001	-3.07 (-4.65, -1.48)	0.0005		
Severe	38.8 (9.4)	-10.21 (-13.25, -7.16)	<0.0001	-8.52 (-11.49, -5.55)	<0.0001	-4.90 (-7.73, -2.06)	<0.0001		
Patient-Oriented Eczema Measure (POEM)									
Mild	48.3 (9.0)	0.00 [ref]	-	0.00 [ref]	-	0.00 [ref]	-		
Moderate	42.9 (10.5)	-5.43 (-7.01, -3.86)	<0.0001	-4.41 (-5.91, -2.91)	<0.0001	-2.35 (-3.78, -0.92)	0.0024		
Severe Detiont Or	40.1 (10.0)	-8.21 (-11.57, -4.85)	<0.0001	-7.60 (-10.78, -4.41)	<0.0001	-4.37 (-7.48, -1.26)	0.0099		
Patient-Oriented Scoring Atopic Dermatitis (PO-SCORAD) Mild 49.2 (8.6) 0.00 [ref] - 0.00 [ref] -									
Moderate	49.2 (8.0) 42.3 (9.9)	-6.96 (-8.47, -5.46)	- <0.0001	-5.68 (-7.17, -4.20)	<0.0001	-2.66 (-4.15, -1.16)	0.0010		
Severe	42.3 (9.9) 36.9 (10.7)	-12.35 (-15.45, -9.26)	<0.0001 <0.0001	-10.30 (-13.35, -7.26)	<0.0001	-3.61 (-6.78, -0.43)	0.0010		
PO-SCOR		-12.55 (-15.+5, -7.20)	<0.0001	-10.30 (-13.33, -1.20)	N0.0001	-5.01 (-0.70, -0.+5)	0.0309		
Mild	49.3 (9.2)	0.00 [ref]	_	0.00 [ref]	_	0.00 [ref]	_		
Moderate	44.9 (9.3)	-4.47 (-6.26, -2.69)	<0.0001	-4.03 (-5.72, -2.34)	<0.0001	-2.54 (-4.09, -0.99)	0.0025		
Severe	42.1 (10.3)	-7.25 (-9.06, -5.44)	< 0.0001	-6.03 (-7.77, -4.28)	< 0.0001	-2.99 (-4.65, -1.32)	0.0010		
PO-SCORAD sleep									
Mild	50.4 (8.6)	0.00 [ref]	_	0.00 [ref]	_	0.00 [ref]	_		
Moderate	44.0 (8.1)	-6.43 (-8.24, -4.61)	<0.0001	-5.76 (-7.50, -4.02)	<0.0001	-3.51 (-5.17, -1.84)	<0.0001		
Severe	40.6 (10.2)	-9.79 (-11.42, -8.17)	<0.0001	-8.66 (-10.23, -7.10)	<0.0001	-5.58 (-7.14, -4.02)	<0.0001		
			Short-for	rm 12 Physical health su	bscore				
Variable	Wtd Mean	Model-2							
v ar lable	(std. dev.) [#]	Crude beta (95% CI)	P-value*	Adjusted beta (95% CI)	P-value*	Adjusted beta (95% CI)	P-value*		
Atopic der	matitis								
No	53.5 (2.3)	0.00 [ref]		0.00 [ref]	_	0.00 [ref]	_		
Yes	53.0 (2.5)	-0.46 (-0.67, -0.26)	<0.0001	-0.39 (-0.59, -0.20)	<0.0001	-0.008 (-0.23, 0.21)	0.9455		
Self-reported global atopic dermatitis severity									
Mild	53.4 (2.3)	0.00 [ref]	_	0.00 [ref]	_	0.00 [ref]	_		
Moderate	52.6 (2.9)	-0.74 (-1.21, -0.27)	0.0035	-0.65 (-1.11, -0.19)	0.0089	-0.66 (-1.14, -0.18)	0.0118		
Severe	53.4 (3.4)	0.09 (-0.75, 0.92)	0.8601	0.30 (-0.50, 1.10)	0.5244	-0.09 (-0.96, 0.77)	0.855		
Patient-O	riented Eczem	a Measure (POEM)							
Mild	53.3 (2.1)	0.00 [ref]	_	0.00 [ref]	_	0.00 [ref]	-		
Moderate	52.7 (3.0)	-1.18 (-2.06, -0.31)	0.0131	-0.46 (-0.86, -0.07)	0.0322	-0.50 (-0.92, -0.08)	0.0287		
Severe	52.1 (2.8)	-0.57 (-0.98, -0.16)	0.0103	-1.03 (-1.87, -0.19)	0.025	-0.68 (-1.59, 0.24)	0.19		
Patient-Oriented Scoring Atopic Dermatitis (PO-SCORAD)									
Mild	53.3 (2.2)	0.00 [ref]	_	0.00 [ref]	_	0.00 [ref]	_		
Moderate	52.5 (2.8)	-0.81 (-1.22, -0.40)	0.0002	-0.69 (-1.10, -0.29)	0.0013	-0.61 (-1.05, -0.17)	0.0103		
Severe	53.4 (3.6)	-0.10 (-0.74, 0.94)	0.8498	0.06 (-0.76, 0.88)	0.8904	-0.58 (-1.51, 0.36)	0.2649		
PO-SCOR				0.00 5 9					
Mild	53.6 (2.4)	0.00 [ref]	-	0.00 [ref]	-	0.00 [ref]	-		
Moderate	52.6 (2.2)	-0.98 (-1.45, -0.52)	<0.0001	-0.80 (-1.24, -0.36)	0.0008	-0.81 (-1.27, -0.36)	0.0010		
Severe	52.8 (2.9)	-0.80 (-1.27, -0.33)	0.0017	-0.55 (-1.01, -0.09)	0.0295	-0.35 (-0.84, 0.13)	0.19		
PO-SCOR		0.00 [0.00 [===f]		0.00 [===f]			
Mild Moderate	53.5 (2.2) 53.0 (2.3)	0.00 [ref] -0.48 (-0.98, 0.02)	_ 0.0779	0.00 [ref] -0.34 (-0.81, 0.14)	0.1983	0.00 [ref] -0.35 (-0.85, 0.14)	0.1983		
Moderate	55.0 (2.5)	-0.40 (-0.90, 0.02)	0.0779	-0.34 (-0.01, 0.14)	0.1903	-0.55 (-0.65, 0.14)	0.1903		

Table 3. Association between atopic dermatitis severity and Short form-12 physical and mental health subscores and skin-related quality of life.

Page 25 of 25

Severe	52.4 (2.9)	-1.11 (-1.56, -0.67)	<0.0001	-1.01 (-1.44, -0.58)	<0.0001	-1.16 (-1.62, -0.70)	<0.0001		
Dermatology life quality index (DLQI)									
Variable	Wtd Mean		P-value*	Model-1		Model-2			
	(std. dev.) [#]	Crude beta (95% CI)		Adjusted beta (95% CI)	P-value*	Adjusted beta (95% CI)	P-value*		
Atopic dermatitis									
No	1.1 (2.8)	0.00 [ref]	_	0.00 [ref]	_	0.00 [ref]	_		
Yes	4.9 (6.5)	3.74 (3.40, 4.08)	<0.0001	3.65 (3.31, 3.99)	<0.0001	1.62 (1.20, 2.05)	<0.0001		
Self-reported global atopic dermatitis severity									
Mild	2.3 (3.3)	0.00 [ref]	_	0.00 [ref]	_	0.00 [ref]	-		
Moderate	7.8 (6.9)	5.50 (4.46, 6.53)	<0.0001	5.02 (3.95, 6.09)	< 0.0001	3.57 (2.53, 4.62)	<0.0001		
Severe	14.8 (12.3)	12.57 (10.72, 14.42)	<0.0001	11.90 (10.03, 13.77)	<0.0001	8.91 (7.04, 10.77)	<0.0001		
Patient-Oriented Eczema Measure (POEM)									
Mild	2.2 (3.0)	0.00 [ref]	_	0.00 [ref]	-	0.00 [ref]	-		
Moderate	7.3 (7.2)	5.09 (4.21, 5.97)	<0.0001	4.79 (3.92, 5.66)	<0.0001	3.21 (2.35, 4.08)	<0.0001		
Severe	17.0 (10.9)	14.78 (12.89, 16.67)	<0.0001	14.55 (12.69, 16.41)	<0.0001	11.43 (9.55, 13.31)	<0.0001		
Patient-O	riented Scoring	g Atopic Dermatitis (PO	D-SCORAD)						
Mild	2.3 (3.4)	0.00 [ref]	_	0.00 [ref]	, <u> </u>	0.00 [ref]	-		
Moderate	6.6 (6.4)	4.33 (3.49, 5.16)	<0.0001	4.01 (3.15, 4.86)	< 0.0001	2.48 (1.60, 3.36)	<0.0001		
Severe	19.2 (10.2)	16.95 (15.22, 18.67)	<0.0001	16.69 (14.83, 18.35)	< 0.0001	13.42 (11.56, 15.29)	<0.0001		
PO-SCORAD itch									
Mild	2.2 (4.0)	0.00 [ref]	_	0.00 [ref]) –	0.00 [ref]	-		
Moderate	4.1 (4.5)	1.87 (0.78, 2.97)	0.0015	1.79 (0.71, 2.87)	<0.0001	1.43 (0.46, 2.41)	0.0070		
Severe	9.5 (9.1)	7.32 (6.20, 8.43)	<0.0001	6.91 (5.79, 8.02)	<0.0001	5.70 (4.65, 6.75)	<0.0001		
PO-SCORAD sleep									
Mild	2.7 (3.9)	0.00 [ref]	_	0.00 [ref]	_	0.00 [ref]	_		
Moderate	4.9 (6.0)	2.22 (0.98, 3.46)	0.0010	1.90 (0.66, 3.13)	0.0045	1.08 (-0.07, 2.23)	0.0876		
Severe	8.1 (8.8)	5.46 (4.34, 6.58)	<0.0001	4.92 (3.80, 6.04)	<0.0001	3.43 (2.35, 4.51)	<0.0001		

* Corrected P-values are corrected for the false discovery rate. Bold-face P-values indicate statistical significance. # Weighted mean (SD) are presented including sample weights.

Bold-face P-values indicate statistical significance.

Linear regression models were created with short form-12 mental or physical health subscores or Dermatology Life Quality Index (DLQI) as the dependent variables. The independent variable was having atopic dermatitis as defined by modified UK Working Party criteria or atopic dermatitis severity using self-reported global atopic dermatitis severity, POEM, PO-SCORAD, PO-SCORAD itch and PO-SCORAD sleep subscores. Crude beta and 95% confidence intervals (CI) were estimated. Multivariable model-1 included age (continuous), sex (male/female), race/ethnicity (white/other), level of education (less than high school/high school or greater), household size and poverty income ratio (continuous). Multivariable model-2 included all covariates from model-1 and history of asthma, hay fever, food allergy, high blood pressure, diabetes, heart disease, depression/anxiety and other chronic conditions (yes/no) and body mass index (continuous).